



## Sink Leonardo Gold 20" x 20" – U/M

Kitchen Sinks

Code: 1013 669

PVD Gold AISI 304 Stainless steel Satin finish Undermount x cross bending for easy water draining



#### DETAILS

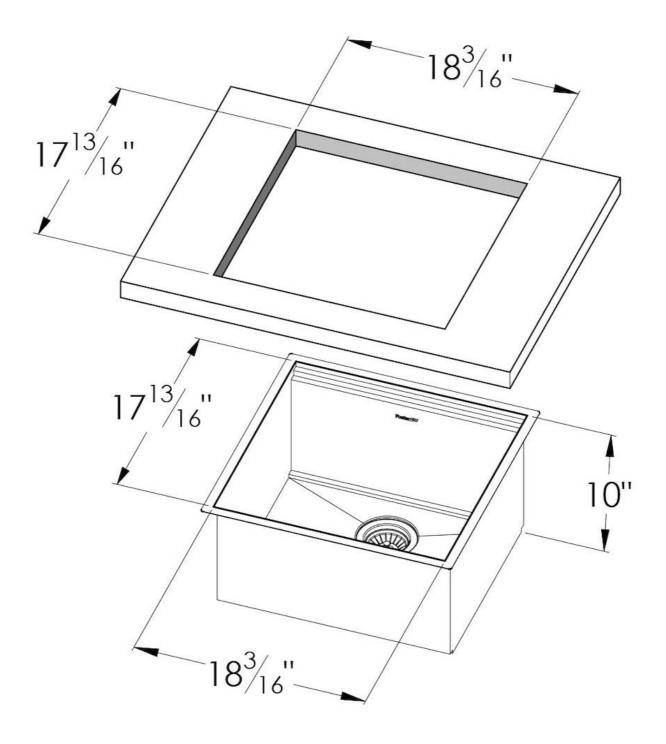
Series	Leonardo
Material	AISI 304 stainless steel
Texture	Satinato
Finish	PVD
Coloring	Gold
Thickness	16 Gauge (1.5 mm)
Inset type	Undermount
Overall dimensions	19 <sup>11/16</sup> " x 19 <sup>5/16</sup> "

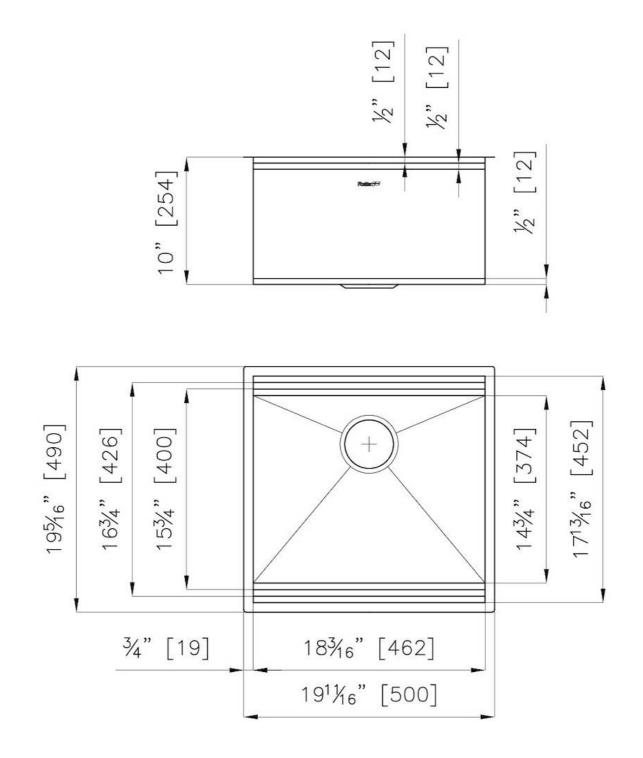
Bowls dimensions	1 bowl 18 <sup>3/16</sup> " x 15 <sup>3/4</sup> "
Bowls depth	10"
Cut out	18 <sup>3/16</sup> " x 17 <sup>13/16</sup> "
Waste fitting type	3 <sup>1/2</sup> ° - with stainless steel basket
Bowls bottom	X cross bending for easy water draining
Underside	Protected with heavy duty undercoating
Fixing system	Undermount fixing kit (brass insert and clips)

#### FEATURES

Diamond-shape bottom	The draining of water is an important feature in a sink, and it's always taken good care of in Foster products. In the bent-welded sinks, which would have a flat bottom, the proper draining is guaranteed by the elegant beveling, which helps the water flow.
High thickness	1.5 mm thick steel. A significant thickness, which guarantees the maximum sturdiness and durability.
Basket 3,5" waste fitting	The drain is equipped with a large 3.5" drain, with the practical basket cap that prevents the discharge of solid parts.
Triple recess - sliding accessories	The Foster Milano sink has an ingenious design that makes it simple to use a large set of optional accessories. On the topmost supporting step, the innovative Black grids slide, creating a large and practical surface to rinse food and crockery. The second step is meant to support and allow the sliding of a complete combination of accessories, which make some operations practical and safe: rinse, drain, slice, grate everything can be done inside the sink. The third supporting step is on the bottom of the bowl. On this step one can rest the Black grids, making it possible to rinse foodstuffs without their coming in contact with the bottom of the sink, which may be dirty.

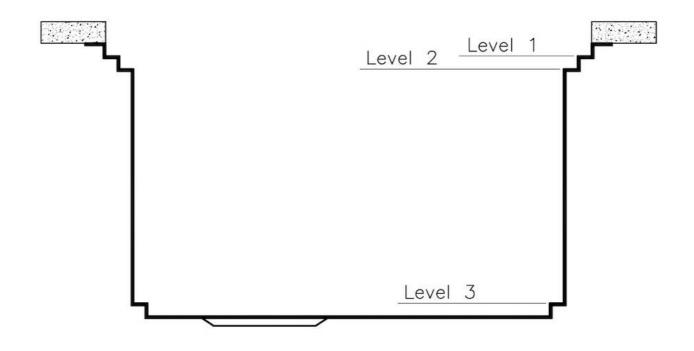
#### **TECHNICAL DATA**





### Leonardo Optional accessories

The "rails" system makes it possible to use a combination of numerous accessories. Grids, chopping boards, utensils' ranging system, bowls and containers of different dimensions can be alternated in the workspace with a simple gesture, and can easily be stacked, in order to be on hand at all times.

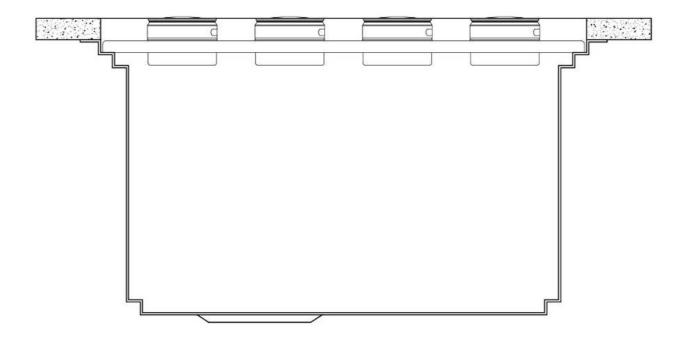




## Leonardo Level 1

Compatible accessories:

8100	600
8100	601
8100	620
8100	621
8100	622
8642	000

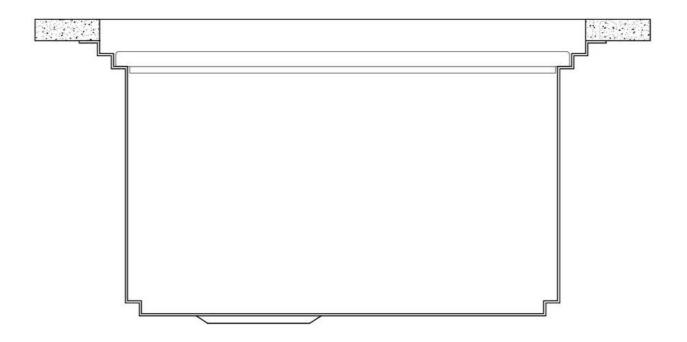




## Leonardo Level 2

Compatible accessories:

8153	100
8631	300
8644	101

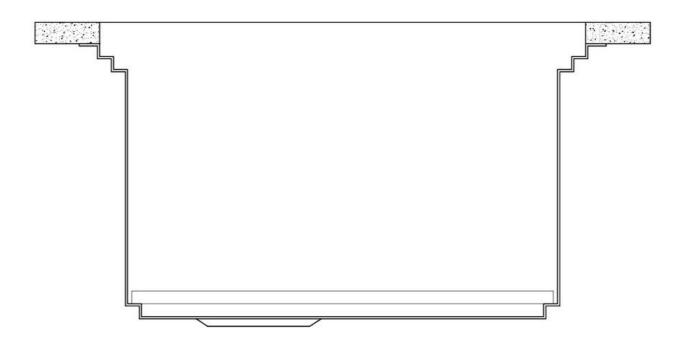


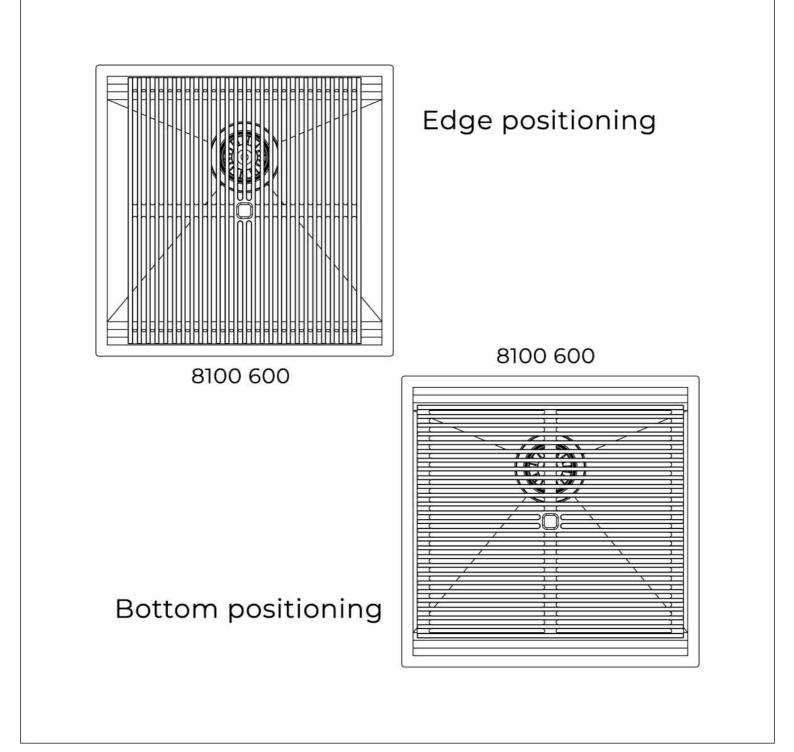


## Leonardo Level 3

Compatible accessories:

8100 600





#### **OPTIONAL ACCESSORIES**



**3 Bottles-holder set** 8100 621



Black Grid 8100 600



**3 Bowls set** 8100 622



4 Spices-holder set 8100 620



Chopping Board 8642 000



Chopping Board 8631 300



Grating kit complete with ring support and food collection tray 8159 101

\* only in combination with the accessory 8644 101



Stainless Steel dishes holder 8100 303 \* only in combination with the accessory 8644 101



Stainless steel perforated pan PVD Gold 8151 009



Twin Chopping Board 8644 101



Waste disposer throat PVD Gold 8669 049




#### **RECOMMENDED PAIRINGS**



Faucet Capri Gold 8467 905



Milano Cooktop Gold 4 burners inLine 7640 909



Milano Induction Cooktop 4 Plate 7371 945